

7 Highway & Colbern Road (SEQ), Lake Lotawana, MO



SALE PRICE: \$1,600,000 | 13.76 ACRES

DEMOGRAPHICS

	1 mile	3 miles	5 miles
Estimated Population	2,430	16,207	68,129
Avg. Household Income	\$155,644	\$150,482	\$133,193

- Fast growing area with four new subdivisions nearing completion
- Multiple various size pad sites available starting at \$4.00 per square foot
- All utilities available soon
- Growing traffic counts
- Two existing 7 Highway entrances

CLICK HERE TO VIEW MORE LISTING INFORMATION

For More Information Contact:Exclusive AgentBOB JAEKEL | 816.412.7365 | bjaekel@blockandco.com

Block & Company, Inc., Realtors | 605 W. 47th Street, Ste. 200, Kansas City, MO 64112 | 816.753.6000 | www.blockandco.com

ormation furnished regarding property for sale or lease is from sources deemed reliable, but no warranty or representation is made as to the accuracy thereof and the same is subject to errors, omissions, changes of prices, rental or other conditions, prior sale or lease or withdrawal without notic



7 Highway & Colbern Road (SEQ), Lake Lotawana, MO

PHOTOS

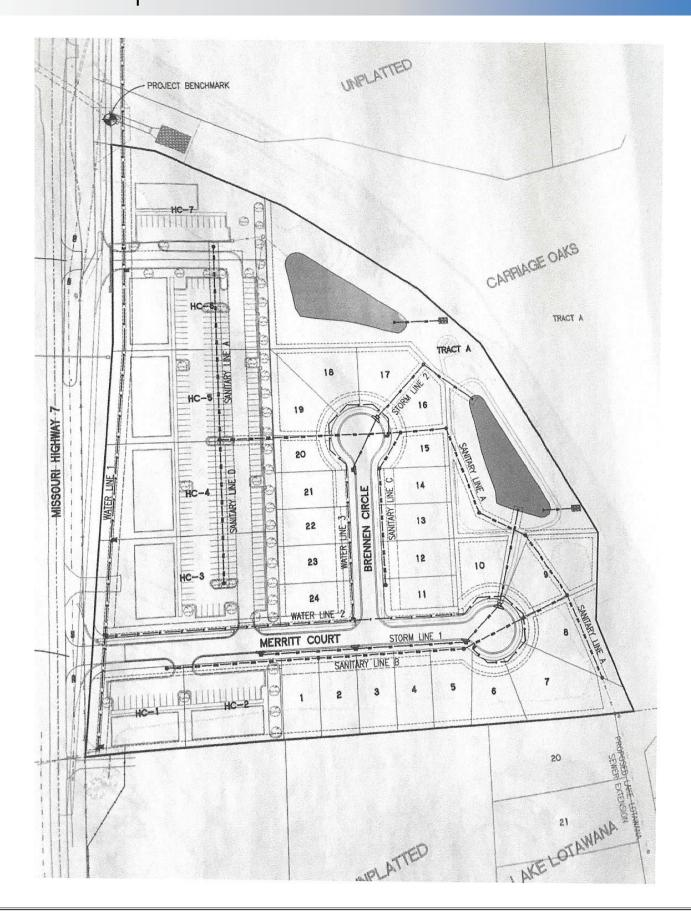


Block & Company, Inc., Realtors | 605 W. 47th Street, Ste. 200, Kansas City, MO 64112 | 816.753.6000 | www.blockandco.com

Al information furnished regarding property for sale or lease is from sources deemed reliable, but no warranty or representation is made as to the accuracy thereof and the same is subject to errors, ornissions, changes of prices, rental or other conditions, prior sale or lease or withdrawal without r



7 Highway & Colbern Road (SEQ), Lake Lotawana, MO

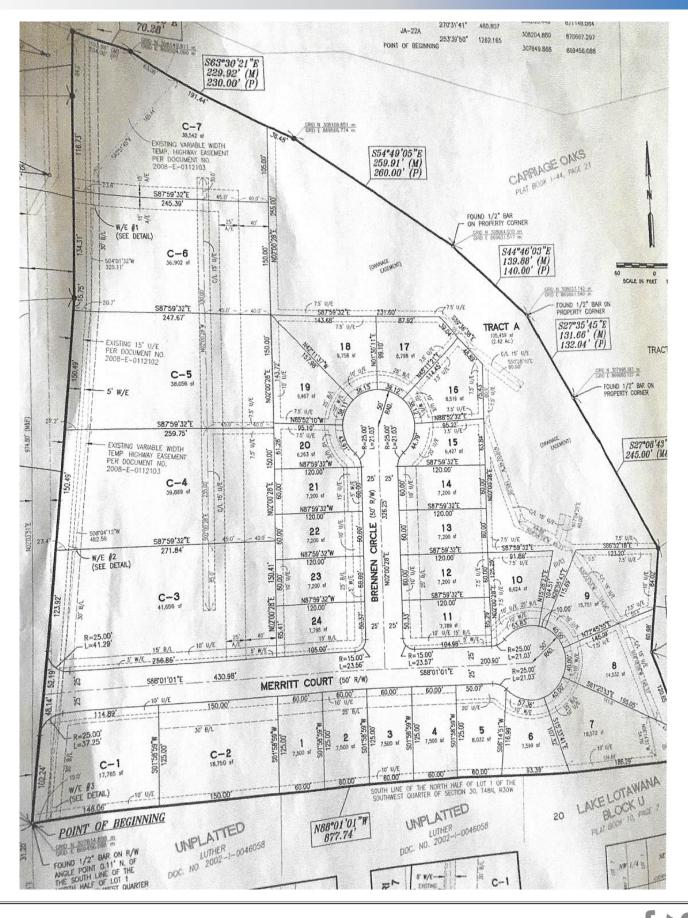


Block & Company, Inc., Realtors | 605 W. 47th Street, Ste. 200, Kansas City, MO 64112 | 816.753.6000 | www.blockandco.com

in



7 Highway & Colbern Road (SEQ), Lake Lotawana, MO



Block & Company, Inc., Realtors | 605 W. 47th Street, Ste. 200, Kansas City, MO 64112 | 816.753.6000 | www.blockandco.com

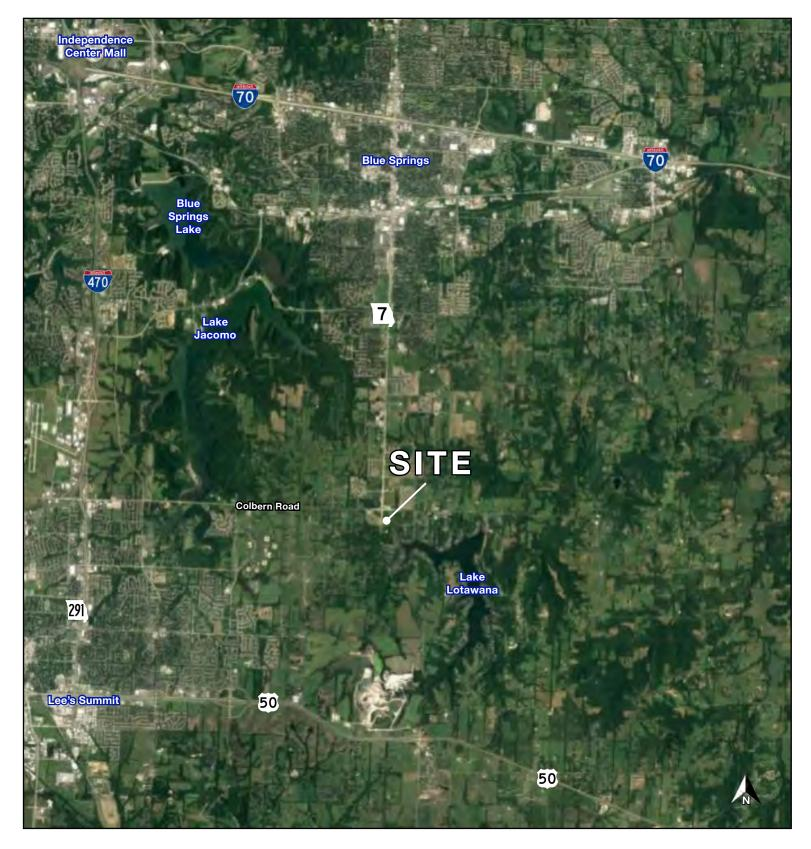
n furnished regarding property for sale or lease is form sources deemed reliable, but no warranty or representation is made as to the accuracy thereof and the same is subject to errors, omissions, changes of prices, rental or other conditions, prior sale or lease or withdraw

in



7 Highway & Colbern Road (SEQ), Lake Lotawana, MO

AERIAL

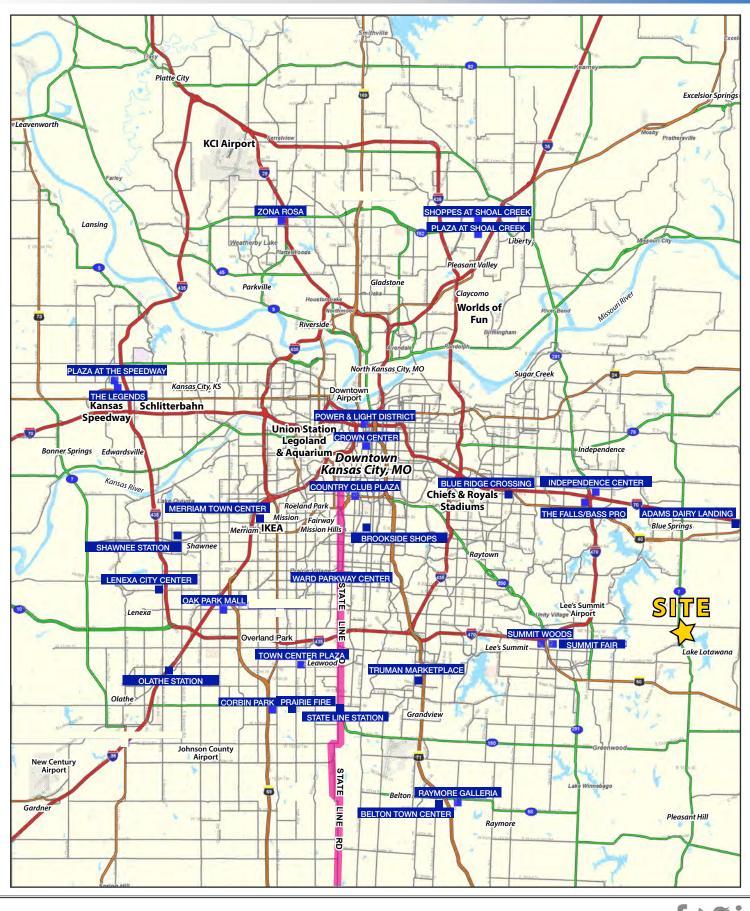


Block & Company, Inc., Realtors | 605 W. 47th Street, Ste. 200, Kansas City, MO 64112 | 816.753.6000 | www.blockandco.com

All information furnished regarding property for sale or lease is from sources deemed reliable, but no warranty or representation is made as to the accuracy thereof and the same is subject to errors, omissions, changes of prices, rental or other conditions, prior sale or lease or withdrawal without r



7 Highway & Colbern Road (SEQ), Lake Lotawana, MO

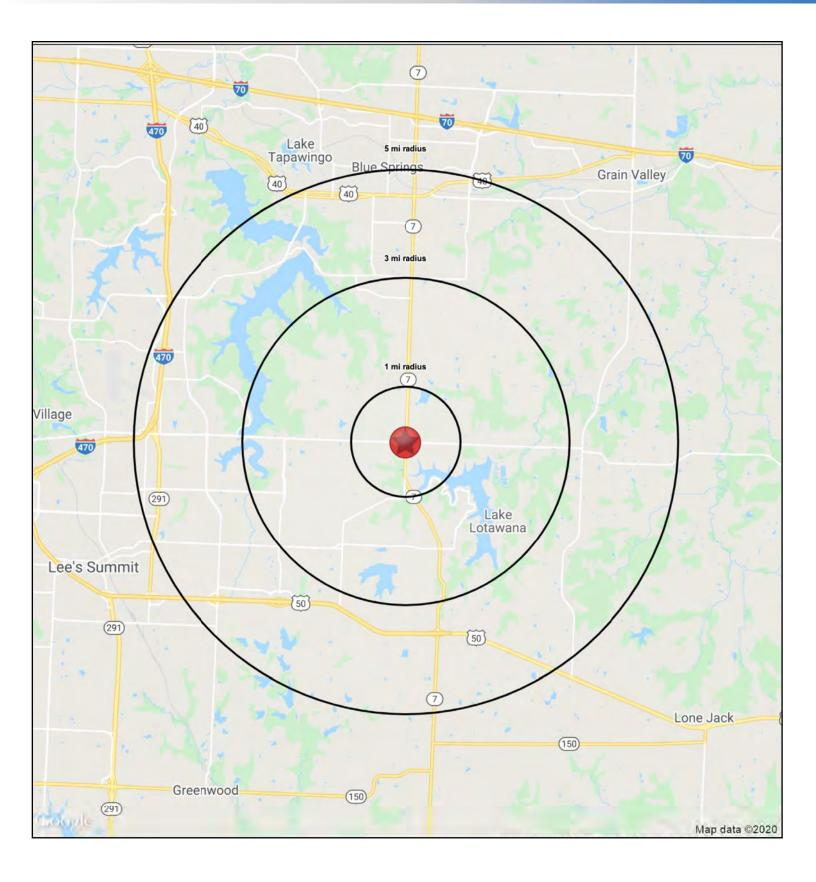


Block & Company, Inc., Realtors | 605 W. 47th Street, Ste. 200, Kansas City, MO 64112 | 816.753.6000 | www.blockandco.com

All information furnished regarding property for sale or lease is from sources deemed reliable, but no warranty or representation is made as to the accuracy thereof and the same is subject to errors, omissions, changes of prices, rental or other conditions, prior sale or lease or withdrawal without



7 Highway & Colbern Road (SEQ), Lake Lotawana, MO



Block & Company, Inc., Realtors | 605 W. 47th Street, Ste. 200, Kansas City, MO 64112 | 816.753.6000 | www.blockandco.com

All information furnished regarding property for sale or lease is from sources deemed reliable, but no warranty or representation is made as to the accuracy thereof and the same is subject to errors, omissions, changes of prices, rental or other conditions, prior sale or lease or withdrawal without not



7 Highway & Colbern Road (SEQ), Lake Lotawana, MO

7 Highway & Colbern Road	1 mi radius	3 mi radius	5 mi radius
Lake Lotawana, MO			radius
Population			
2023 Estimated Population	2,430	16,207	68,12
2028 Projected Population	2,624	18,182	71,15
2020 Census Population	2,508	15,733	67,58
2010 Census Population	1,776	12,232	60,15
Projected Annual Growth 2023 to 2028	1.6%	2.4%	0.9
Historical Annual Growth 2010 to 2023	2.8%	2.5%	1.0
2023 Median Age	43.4	37.9	36
Households			
2023 Estimated Households	967	5,955	24,99
2028 Projected Households	1,032	6,600	25,77
2020 Census Households	982	5,717	24,47
2010 Census Households	686	4,449	21,78
Projected Annual Growth 2023 to 2028	1.4%	2.2%	0.6
Historical Annual Growth 2010 to 2023	3.2%	2.6%	1.1
Race and Ethnicity			
2023 Estimated White	84.9%	82.2%	80.3
2023 Estimated Black or African American	7.1%	8.8%	9.9
2023 Estimated Asian or Pacific Islander	2.3%	1.8%	1.8
2023 Estimated American Indian or Native Alaskan	0.2%	0.3%	0.3
2023 Estimated Other Races	5.5%	6.8%	7.6
2023 Estimated Hispanic	4.1%	5.1%	6.0
Income			
2023 Estimated Average Household Income	\$155,644	\$150,482	\$133,19
2023 Estimated Median Household Income	\$114,120	\$121,979	\$102,71
2023 Estimated Per Capita Income	\$61,968	\$55,318	\$48,88
Education (Age 25+)			
2023 Estimated Elementary (Grade Level 0 to 8)	0.9%	0.8%	1.1
2023 Estimated Some High School (Grade Level 9 to 11)	3.1%	3.1%	3.1
2023 Estimated High School Graduate	22.6%	21.4%	24.7
2023 Estimated Some College	20.2%	20.8%	22.6
2023 Estimated Associates Degree Only	9.5%	7.9%	8.5
2023 Estimated Bachelors Degree Only	28.4%	29.8%	25.4
2023 Estimated Graduate Degree	15.4%	16.0%	14.6
Business			
2023 Estimated Total Businesses	62	347	1,87
2023 Estimated Total Employees	331	1,727	14,98
2023 Estimated Employee Population per Business	5.3	5.0	8
2023 Estimated Residential Population per Business	39.0	46.6	36

This report was produced using data from private and government sources deemed to be reliable. The information herein is provided without representation or warranty.

page 1 of 1

Block & Company, Inc., Realtors | 605 W. 47th Street, Ste. 200, Kansas City, MO 64112 | 816.753.6000 | www.blockandco.com